

Technical leaflet

Minimal losses when making and extracting silage

1

Description of the innovation



Precision gives minimal silage losses

Örjan Bergman wants to maximise use of the farm's own forage. In particular, he wants to minimise losses of the forage stored as silage. This is important from an economic and a practical perspective – clearing out spoiled silage takes time.

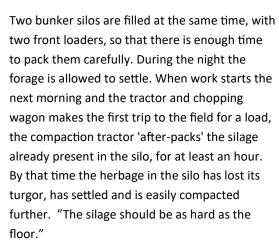
Packing is crucial!

Anna Carlsson¹, Nilla Nilsdotter-Linde²


¹Svenska Vall

Authors:

²SLU—Sveriges lantbruksuniversitet



The silage is finaly covered very carefully with plastic, pressed down particularly carefully along the edges. On top of the plastic is laid a 10-15 cm thick layer of sand. It is very important to seal along the silo walls.



The silage is fed out using a 'stepladder' method to minimise losses. Any losses from the upper layer fall onto the lower 'step', instead of ending up on the floor and spoiling.











Advantages

Perfect ensiling saves money and gives better animal health.

Lower cell count in the milk.

More silage DM in each silo, due to higher density.

The time it takes to empty each silo at unloading is short.



Disadvantages

This system requires an extra compaction tractor and driver.

Technical leaflet



Obtained results

Through taking part in a research project at SLU, Örjan found that silage losses are not only those that have to be cleared out with great effort, since invisible losses are just as important. On average, mean DM losses in the other bunker silos in the study were 14.1%, while the three silos at Ekenäs Farm had average DM losses of 4.7%.

When making silage, 'hack, pack, cover' is a well-known motto. At Ekenäs farm, there is proof that silage losses are much lower than on other farms. The logistics are well-planned. The machinery chain has been adjusted and two bunker silos are filled at the same time. The drivers doing the packing have time to do a thorough job. Planning, adjustment of machinery and taking good care at every stage are the reasons for the low levels of silage losses.





Photos: Rolf Spörndly

Despite low filling speed, with extended compaction, sand covering and low silo width, silage DM losses on Ekenäs Farm were 10 percentage units lower than on the average Swedish farm.

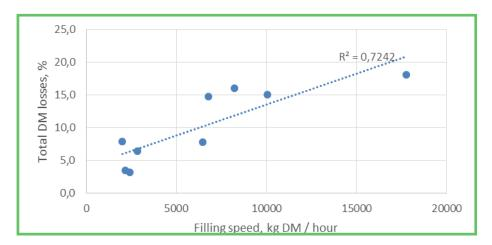


Figure 1. Dry matter (DM) losses as a function of filling speed in nine bunker silos. Hours are counted from start to end of filling, including night-time hours (Spörndly, 2018).



More information

Spörndly, R. 2018. Dry matter losses from different silo structures. Swedish University of Agricultural Sciences. Department of Animal Nutrition and Management. Proceedings of the 9th Nordic Feed Science Conference, Uppsala, Sweden. Report 298, 171–176.